

Original Article (Pages: 3461-3473)

Underlying Predictors of Tobacco Smoking among Iranian Teenagers: Generalized Structural Equation Modeling

Fariba Khayyati¹, Parvaneh Taymoori², Asghar Mohammadpoorasl³, Hamid Allahverdipour⁴, *Mohammad Asghari Jafarabadi⁵

¹PhD Candidate, Tabriz Health Service Management Research Center, Tabriz University of Medical Sciences, Tabriz, Iran. ²Assistant Professor of Health Education, Social Determinant of Health Research Center, Kurdistan University of Medical Science, Sanandaj, Iran. ³Assistant Professor of Epidemiology, Department of Statistics and Epidemiology, Tabriz University of Medical Sciences, Tabriz, Iran. ⁴Associate Professor of Health Education, Clinical Psychiatry Research Center, Tabriz University of Medical Sciences, Tabriz, Iran. ⁵Associate Professor of biostatistics, Road Traffic Injury Research Center, Tabriz University of Medical Sciences, Tabriz, Iran.

Abstract

Background: To define underlying predictors of tobacco smoking among Iranian Teenagers in a generalized structural equation model.

Materials and Methods: In this cross-sectional study, a Generalized Structural Equation Model based on planned behavioral theory was used to explain the relationship among different factors such as demographic factors, subjective norms, and the intention to tobacco and, in turn, intention with tobacco use. The sample consisted of 4,422 high school students, based on census, in East Azerbaijan province, Iran. The questioner was designed adapting to the objectives of study. It was used global youth tobacco survey to design the queries of tobacco use.

Results: The model had a good fit on data. Adjusting for age and gender, there was a statistically significant relationship between the intention to consumption and the following factors: working while studying (P<0.05), consumption of hookah by family members (P<0.05), history of smoking among close friends (P<0.05), history of leaving school during the day without informing the officials (P<0.05), lack of commitment to academic tasks (P<0.05), lack of acceptance by peers (P<0.05), knowledge (P<0.05), and attitude (P<0.05). There was a significant relationship between the intentions to consumption to tobacco consumption in the past 30 days (P<0.05) as well.

Conclusion: The intention to tobacco use may lead to its use, so the monitoring children's relationships are required by parents. Authorities should monitor teens' workplace environment, design and implement educational programs in the schools. As the final point, there was no significant correlation between the intention to and consumption of hookah, which can be investigated more in the future studies.

Key Words: Cigarette, Hookah, Smoking, Structural equation modeling, Teenager, Tobacco.

*Please cite this article as: Khayyati F, Taymoori P, Mohammadpoorasl A, Allahverdipour H, Asghari Jafarabadi M. Underlying Predictors of Tobacco Smoking among Iranian Teenagers: Generalized Structural Equation Modeling. Int J Pediatr 2016; 4(9): 3461-73. **DOI: 10.22038/ijp.2016.7383**

*Corresponding Author:

Mohammad Asghari Jafarabadi, Department of Statistics and Epidemiology, Tabriz University of Medical Sciences, Golgasht St. Attar e Neshabouri St., Faculty of Health, Tabriz University of Medical Sciences, Tabriz, Iran. Postal Code: 5166614711, Fax: 0098411-3340634.

Email: m.asghari862@gmail.com

Received date: Jun 22, 2016 Accepted date: Jul 22, 2016

1- INTRODUCTION

The harmful effect of cigarette use has been known for many years (1), and the for Disease Control Centers prevention (CDC) website has declared that cigarettes harm almost every organ of human body (2). Hookah consumers, to cigarette consumers, encountered with harmful substances such as nicotine, carbon monoxide, and large amounts of phenol and its derivatives. Hookah consumption as a habit might increase the risk of cancer and cardiovascular diseases (3, 4).

Despite the harmful effects of tobacco, its consumption is considerable in Iran and in the world (5-7), and the starting age of its use is decreasing (8-11). Several factors have been identified as associated with smoking, such as age (6, 7, 9, 10), gender (6, 7, 9, 12), place of residence (13), income and socioeconomic status (10), educational performance and achievements (12), stress (14, 15), a smoking peer group (6, 11, 12, 16), and having a smoker in the family (10, 16-18). In a study, low literacy of smokers, poor knowledge about the dangers of smoking, and being male were correlated with a positive attitude toward smoking (19). As such, normative beliefs are strong predictors of future tobacco use. Factors such as, the presence of a smoker in the family, and positive attitudes toward smoking were effective factors in the intention to tobacco use (20). A study by Stewart et al.(21) suggested that intention to smoke can predict the onset of smoking. Different studies have shown that a positive attitude toward smoking associated with the intentions to it (17, 20, 22), and the study by Eckhart et al. demonstrated that the intention to tobacco consumption is the main predictor of smoking (23). Given the findings of the above mentioned studies, a conceptual model was considered in this study to investigate the factors influencing intention to smoke and, subsequently,

smoking cigarettes and hookahs. The theoretical framework was the theory of planned behavior. According to this theory, people's intention to perform a desired behavior is a function of attitudes towards that behavior, their beliefs about what their families think they have to do, and their conception of ease or difficulty of that behavior (24). Therefore, we tested demographic factors, knowledge, attitude, and normative beliefs in terms of their relationship with behavioral intention and, in turn, intention associated with tobacco use. Demographic factors included age, gender, place of residence, and working while studying. Normative beliefs included hookah or cigarette smoking by family members; history of tobacco use by close friends; commitment to school tasks; leaving the school during the day without prior notice; feelings of acceptance in the peer group; and a history of drug and alcohol use. According to the results of a meta-analysis, the effect of subjective norms on the intention to cigarettes and the smoking behavior depends on whether people live in countries with individualistic or collectivist cultures. The authors have proposed that the design of tobacco prevention campaigns aimed at consider different teenagers national cultures (25).

Therefore, although various factors related to tobacco have been reviewed, there are still numerous unknown factors. Lack of relevant studies in Iran and lack of studies in relation to the hookah use in the world justify our study. This study have addressed the following aims: investigating the effects the abovementioned factors on the intention to tobacco, and investigating the effect of intention on tobacco use in the past 30 days.

2- MATERIALS AND METHODS

2-1. Procedure and participants

This was a cross-sectional study conducted on high school students in East Azerbaijan province, Iran. The population in the study consisted of all high school students from the cities of Ajabshir and Malekan (4,845). They were got involved in the study based on census. A total of 4,422 (91%) students (29 schools with 2,431 boys and 1,991 girls) were studying at the beginning of the academic year of 2013-2014, and all of them participated in the study. Students who were absent on data collection days were excluded from the study.

2-2. Measures

Data were collected using a selfadministered questionnaire. Four items of the questionnaire were about demographic information, including age, gender, place of residence (urban or rural) and working while studying (yes or no). Four items were related to the tobacco consumption behavior, taken from the Global Youth Tobacco Survey standard questionnaire (26). The queries were as follows: "Have you ever tried smoking cigarettes or hookahs?" (yes or no); "Have you ever tried cigarette smoking in the past 30 days?"(every day, sometimes, or never); "Have you ever tried smoked hookah in the past 30 days?" (every day, every other day, twice a week, once a week, or no).

Other factors in the present study were: history of leaving the school during the day without the permission of school officials (yes or no); history of smoking and hookah use in the family (yes or no) and history of smoking among close friends (yes or no). There were two items about the history of drug and alcohol use (yes or no), and two questions on the commitment to school tasks and a feeling of acceptance among peer groups and the neighborhood (with a 5-point Likert scale from very low to very high). 13 items were used to assess knowledge; for example, "Cigarette smoking increases the risk of

heart attack.", or "Hookah smoking can lead to lung cancer." Responses were yes, no, or I don't know ($\alpha = 0.77$). Knowledge ranged from -13 to 13. Higher score showed higher knowledge. 16 items were used to assess attitude; for instance, "Cigarette use gives me self-confidence", or " Hookah use with friends is wonderful" (with a 5-point Likert scale from strongly agree to strongly disagree) ($\alpha = 0.87$). Attitude ranged from 16 to 80, and higher scores showed more negative attitudes. 6 items were used to measure behavioral intention; for example, "I will not try cigarettes in the next 6 months even if my friends insist on it", or "I intend not to use hookah in the upcoming year" (with a 5point Likert scale from strongly agree to strongly disagree) ($\alpha = 0.95$). Behavioral intention ranged from 6 to 30, and higher scores showed further positive intentions. The internal consistency of the study was approved. The main outcome of the study was "cigarette or hookah smoking in the past 30 days".

2-3. Statistical analysis

Data were presented using mean + standard deviation (SD) and number (%) for numeric and categorical variables respectively. Chi-squared test was used to test the relations between qualitative variables. To determine the relationship between different factors and smoking in the conceptual model, a Generalized Structural Equation Model (GSEM) with maximum likelihood estimation was used. Our model fit indices included the χ^2 estimate with given degrees of freedom and the root mean squared error of approximation (RMSEA) as absolute fit indices. SPSS-16 and MPLUS6.8 statistical software were used for data analysis and 0.05 was considered as the significance level.

2-4. Ethical considerations

This project was carried out after receiving approval from the Ethics Committee of

Tabriz University of Medical Sciences and obtaining consent from education system authorities and the students' parents. Students were reassured that their information would remain confidential.

3- RESULTS

A total of 4,422 students, 91% of all of them, (54.9% male and 45.1% female) participated in this study. Their age ranged between 13 and 19 years, and all of them were studying in high schools. Students who were absent on data collection days were excluded from the study. The demographic information of smokers and non-smokers and the modification indices are showed in **Table.1** and **Table.2** respectively.

According to the relevant indicators, Figure.1, the conceptual models fitness was approved for cigarette smoking. For cigarette smoking, the results showed that a history of alcohol consumption (B=-0.128, P < 0.001), and the scores of knowledge (B=0.289, P < 0.001), and attitude (B= -0.156, P = 0.002) were positively related to the intention to cigarette smoking. Also, alcohol use, lack of knowledge and positive attitude toward tobacco lead to more behavioral intention. While other variables did not show any significant correlation with behavioral intention. Behavioral intention strongly and positively associated with cigarette smoking in the past 30 days (B=0.272, P < 0.001).

According to the relevant indicators, **Figure.2**, the conceptual models fitness was approved for hookah smoking, and it was statistically significant.

For hookah smoking, similar to cigarette smoking, the results showed that a history of alcohol consumption (B=-0.130, P < 0.001), and the scores of knowledge (B=0.283, P < 0.001) and attitude (B=-0.169, P < 0.001) were related to the intention to smoking, Alcohol use, lack of knowledge and positive attitude toward tobacco lead to more behavioral intention. while other variables did not show any significant correlation with behavioral intention. It is noteworthy that behavioral intention was not significantly associated with smoking hookah in the past 30 days. The overall results of cigarette and hookah smoking (tobacco use) showed that according to the relevant parameters, Figure.3, the conceptual models fitness was approved, and it was statistically significant.

Adjusting for age and gender, there was a statistically significant and positive relationship between working while studying (B=0.457, P = 0.030), hookah smoking by family members (B=0.810, P = 0.003), history of smoking among close friends (B=0.487, P < 0.001), history of leaving school without informing the officials (B=0.956, P < 0.003), lack of commitment to academic tasks (B=0.299, P < 0.001), lack of acceptance by peers (B=0.329, P < 0.001), lack of knowledge (B=-0.171, P < 0.001,), positive attitude toward tobacco (B=-0.305, P < 0.001), with the intention to tobacco consumption. Moreover, there was a significant and positive relationship between intention toward tobacco smoking and tobacco consumption in the past 30 days (B=0.037, P < 0.001).

Table-1: Demographic information of the participants

Variables	Tobacco Consumer	Tobacco Non-Consumer	
	N (%)	N (%)	
Age (yrs)			
13-14	7 (3.3)	517 (13.2)	
15-16	113 (52.8)	2318 (59.3)	
17-18	91 (42.5)	1057 (27.0)	
19	3 (1.4)	17 (0.5)	

Female 24 (11.0) 1888 (47.5) Place of residence Urban 102 (48.1) 1875 (47.6) Rural 110 (51.9) 2063 (52.4) Working while studying Working Morking 92 (42.4) 587 (14.8) Not working 125 (57.6) 3370 (85.2) Leaving school without informing school officials Yes 58 (27.0) 207 (5.2) No 157 (73) 3787 (94.8) Cigarette smoking by family members Yes 97 (45.1) 1080 (27.6) No 118 (55.9) 2826 (72.4) Hookah smoking by family members Yes 81 (37.5) 365 (9.3) No 135 (62.5) 3550 (90.7) Close friends' history of smoking Yes 111 (50.9) 550 (14.0) No 30 (13.8) 1301 (33.1) 1301 (33.1) I don't know 77 (35.3) 2079 (52.9) Commitment to school tasks Very High 68 (32.1) 2058 (53.2) High 57 (26.9) 1008 (27.6)	Gender		
Place of residence Urban	Male	194 (89.0)	2081(52.4)
Urban 102 (48.1) 1875 (47.6) Rural 110 (51.9) 2063 (52.4) Working while studying 92 (42.4) 587 (14.8) Not working 125 (57.6) 3370 (85.2) Leaving school without informing school officials 78 (27.0) 207 (5.2) No 157 (73) 3787 (94.8) Cigarette smoking by family members 97 (45.1) 1080 (27.6) Yes 97 (45.1) 1080 (27.6) No 118 (55.9) 2826 (72.4) Hookah smoking by family members 81 (37.5) 365 (9.3) Yes 81 (37.5) 365 (9.3) No 135 (62.5) 3550 (90.7) Close friends' history of smoking 111 (50.9) 550 (14.0) Yes 111 (50.9) 550 (14.0) No 30 (13.8) 1301 (33.1) I don't know 77 (35.3) 2079 (52.9) Commitment to school tasks Very High 68 (32.1) 2058 (53.2) High 57 (26.9) 1068 (27.6) Moderate 54 (25.5) 57	Female	24 (11.0)	1888 (47.5)
Rural 110 (51.9) 2063 (52.4)	Place of residence		
Working working 92 (42.4) 587 (14.8) Not working 125 (57.6) 3370 (85.2) Leaving school without informing school officials 58 (27.0) 207 (5.2) Yes 58 (27.0) 207 (5.2) No 157 (73) 3787 (94.8) Cigarette smoking by family members 78 Yes 97 (45.1) 1080 (27.6) No 118 (55.9) 2826 (72.4) Hookah smoking by family members 78 78 Yes 81 (37.5) 365 (9.3) No 135 (62.5) 3550 (90.7) Close friends' history of smoking 79 70 Yes 111 (50.9) 550 (14.0) No 30 (13.8) 1301 (33.1) I don't know 77 (35.3) 2079 (52.9) Commitment to school tasks 77 (35.3) 2079 (52.9) Commitment to school tasks 78 (32.1) 2058 (53.2) High 57 (26.9) 1068 (27.6) Moderate 54 (25.5) 575 (14.9) Low 11 (5.2) 70 (1.8) <td>Urban</td> <td>102 (48.1)</td> <td>1875 (47.6)</td>	Urban	102 (48.1)	1875 (47.6)
Working 92 (42.4) 587 (14.8) Not working 125 (57.6) 3370 (85.2) Leaving school without informing school officials Total (15.2) Yes 58 (27.0) 207 (5.2) No 157 (73) 3787 (94.8) Cigarette smoking by family members Total (15.9) 2826 (72.4) No 118 (55.9) 2826 (72.4) Hookah smoking by family members Total (15.9) 365 (9.3) Yes 81 (37.5) 365 (9.3) No 135 (62.5) 3550 (90.7) Close friends' history of smoking Total (15.9) 550 (14.0) Yes 111 (50.9) 550 (14.0) No 30 (13.8) 1301 (33.1) I don't know 77 (35.3) 2079 (52.9) Commitment to school tasks Very High 68 (32.1) 2058 (53.2) High 57 (26.9) 1068 (27.6) Moderate 54 (25.5) 575 (14.9) Low 11 (5.2) 70 (1.8) Very low 22 (10.4) 100 (2.6) Feeling of acc	Rural	110 (51.9)	2063 (52.4)
Not working	Working while studying		
Leaving school without informing school officials 58 (27.0) 207 (5.2) No 157 (73) 3787 (94.8) Cigarette smoking by family members 97 (45.1) 1080 (27.6) No 118 (55.9) 2826 (72.4) Hookah smoking by family members 81 (37.5) 365 (9.3) Yes 81 (37.5) 3550 (90.7) Close friends' history of smoking 111 (50.9) 550 (14.0) Yes 111 (50.9) 550 (14.0) No 30 (13.8) 1301 (33.1) I don't know 77 (35.3) 2079 (52.9) Commitment to school tasks Very High 68 (32.1) 2058 (53.2) High 57 (26.9) 1068 (27.6) Moderate 54 (25.5) 575 (14.9) Low 11 (5.2) 70 (1.8) Very low 22 (10.4) 100 (2.6) Feeling of acceptance by peer groups Very High 55 (26.3) 828 (21.8) High 59 (28.2) 1223 (32.1) Moderate 60 (28.7) 1365 (35.9) Low 17 (8.1)	Working	92 (42.4)	587 (14.8)
Yes 58 (27.0) 207 (5.2) No 157 (73) 3787 (94.8) Cigarette smoking by family members 97 (45.1) 1080 (27.6) No 118 (55.9) 2826 (72.4) Hookah smoking by family members 81 (37.5) 365 (9.3) Yes 81 (37.5) 3550 (9.7) Close friends' history of smoking 550 (14.0) Yes 111 (50.9) 550 (14.0) No 30 (13.8) 1301 (33.1) I don't know 77 (35.3) 2079 (52.9) Commitment to school tasks 57 (26.9) 1068 (27.6) Wery High 68 (32.1) 2058 (53.2) High 57 (26.9) 1068 (27.6) Moderate 54 (25.5) 575 (14.9) Low 11 (5.2) 70 (1.8) Very low 22 (10.4) 100 (2.6) Feeling of acceptance by peer groups 55 (26.3) 828 (21.8) Wery High 55 (26.3) 828 (21.8) High 59 (28.2) 1223 (32.1) Moderate 60 (28.7) 1365 (35.9)	Not working	125 (57.6)	3370 (85.2)
No	Leaving school without informing school	officials	
Cigarette smoking by family members 97 (45.1) 1080 (27.6) No 118 (55.9) 2826 (72.4) Hookah smoking by family members *** Yes 81 (37.5) 365 (9.3) No 135 (62.5) 3550 (90.7) Close friends' history of smoking *** Yes 111 (50.9) 550 (14.0) No 30 (13.8) 1301 (33.1) I don't know 77 (35.3) 2079 (52.9) Commitment to school tasks *** Very High 68 (32.1) 2058 (53.2) High 57 (26.9) 1068 (27.6) Moderate 54 (25.5) 575 (14.9) Low 11 (5.2) 70 (1.8) Very low 22 (10.4) 100 (2.6) Feeling of acceptance by peer groups Very High 55 (26.3) 828 (21.8) High 59 (28.2) 1223 (32.1) Moderate 60 (28.7) 1365 (35.9) Low 17 (8.1) 222 (5.8) Very low 18 (8.6) 167 (4.4) History of alcohol use Yes 87 (40.7) 131 (3.3) No 127 (59.3) 3782 (96.6) History of drug use Yes 39 (18.1) 25 (0.6) <td>Yes</td> <td>58 (27.0)</td> <td>207 (5.2)</td>	Yes	58 (27.0)	207 (5.2)
Yes 97 (45.1) 1080 (27.6) No 118 (55.9) 2826 (72.4) Hookah smoking by family members *** Yes 81 (37.5) 365 (9.3) No 135 (62.5) 3550 (90.7) Close friends' history of smoking *** Yes 111 (50.9) 550 (14.0) No 30 (13.8) 1301 (33.1) I don't know 77 (35.3) 2079 (52.9) Commitment to school tasks *** Very High 68 (32.1) 2058 (53.2) High 57 (26.9) 1068 (27.6) Moderate 54 (25.5) 575 (14.9) Low 11 (5.2) 70 (1.8) Very low 22 (10.4) 100 (2.6) Feeling of acceptance by peer groups ** Very High 55 (26.3) 828 (21.8) High 59 (28.2) 1223 (32.1) Moderate 60 (28.7) 1365 (35.9) Low 17 (8.1) 222 (5.8) Very low 18 (8.6) 167 (4.4) History	No	157 (73)	3787 (94.8)
No 118 (55.9) 2826 (72.4) Hookah smoking by family members 81 (37.5) 365 (9.3) Yes 81 (37.5) 3550 (90.7) Close friends' history of smoking 77 (35.3) 550 (14.0) Yes 111 (50.9) 550 (14.0) No 30 (13.8) 1301 (33.1) I don't know 77 (35.3) 2079 (52.9) Commitment to school tasks 2058 (53.2) Very High 68 (32.1) 2058 (53.2) High 57 (26.9) 1068 (27.6) Moderate 54 (25.5) 575 (14.9) Low 11 (5.2) 70 (1.8) Very low 22 (10.4) 100 (2.6) Feeling of acceptance by peer groups Very High 55 (26.3) 828 (21.8) High 59 (28.2) 1223 (32.1) Moderate 60 (28.7) 1365 (35.9) Low 17 (8.1) 222 (5.8) Very low 18 (8.6) 167 (4.4) History of alcohol use Yes 87 (40.7) 131 (3.3) No 127 (59.3) 3782 (96.6) History of drug use Yes 39 (18.1) 25 (0.6)	Cigarette smoking by family members		
Hookah smoking by family members Steel	Yes	97 (45.1)	1080 (27.6)
Yes 81 (37.5) 365 (9.3) No 135 (62.5) 3550 (90.7) Close friends' history of smoking *** Yes 111 (50.9) 550 (14.0) No 30 (13.8) 1301 (33.1) I don't know 77 (35.3) 2079 (52.9) Commitment to school tasks *** Very High 68 (32.1) 2058 (53.2) High 57 (26.9) 1068 (27.6) Moderate 54 (25.5) 575 (14.9) Low 11 (5.2) 70 (1.8) Very low 22 (10.4) 100 (2.6) Feeling of acceptance by peer groups Very High 55 (26.3) 828 (21.8) High 59 (28.2) 1223 (32.1) Moderate 60 (28.7) 1365 (35.9) Low 17 (8.1) 222 (5.8) Very low 18 (8.6) 167 (4.4) History of alcohol use Yes 87 (40.7) 131 (3.3) No 127 (59.3) 3782 (96.6) History of drug use Yes 39 (18.1) 25 (0.6)	No	118 (55.9)	2826 (72.4)
No 135 (62.5) 3550 (90.7) Close friends' history of smoking 111 (50.9) 550 (14.0) Yes 111 (50.9) 550 (14.0) No 30 (13.8) 1301 (33.1) I don't know 77 (35.3) 2079 (52.9) Commitment to school tasks Very High 68 (32.1) 2058 (53.2) High 57 (26.9) 1068 (27.6) Moderate 54 (25.5) 575 (14.9) Low 11 (5.2) 70 (1.8) Very low 22 (10.4) 100 (2.6) Feeling of acceptance by peer groups Very High 55 (26.3) 828 (21.8) High 59 (28.2) 1223 (32.1) Moderate 60 (28.7) 1365 (35.9) Low 17 (8.1) 222 (5.8) Very low 18 (8.6) 167 (4.4) History of alcohol use Yes 87 (40.7) 131 (3.3) No 127 (59.3) 3782 (96.6) History of drug use Yes 39 (18.1) 25 (0.6)	Hookah smoking by family members		
Close friends' history of smoking Yes 111 (50.9) 550 (14.0) No 30 (13.8) 1301 (33.1) I don't know 77 (35.3) 2079 (52.9) Commitment to school tasks Very High 68 (32.1) 2058 (53.2) High 57 (26.9) 1068 (27.6) Moderate 54 (25.5) 575 (14.9) Low 11 (5.2) 70 (1.8) Very low 22 (10.4) 100 (2.6) Feeling of acceptance by peer groups Very High 55 (26.3) 828 (21.8) High 59 (28.2) 1223 (32.1) Moderate 60 (28.7) 1365 (35.9) Low 17 (8.1) 222 (5.8) Very low 18 (8.6) 167 (4.4) History of alcohol use Yes 87 (40.7) 131 (3.3) No 127 (59.3) 3782 (96.6) History of drug use Yes 39 (18.1) 25 (0.6)	Yes	81 (37.5)	365 (9.3)
Yes 111 (50.9) 550 (14.0) No 30 (13.8) 1301 (33.1) I don't know 77 (35.3) 2079 (52.9) Commitment to school tasks Very High 68 (32.1) 2058 (53.2) High 57 (26.9) 1068 (27.6) Moderate 54 (25.5) 575 (14.9) Low 11 (5.2) 70 (1.8) Very low 22 (10.4) 100 (2.6) Feeling of acceptance by peer groups 55 (26.3) 828 (21.8) Very High 59 (28.2) 1223 (32.1) Moderate 60 (28.7) 1365 (35.9) Low 17 (8.1) 222 (5.8) Very low 18 (8.6) 167 (4.4) History of alcohol use Yes 87 (40.7) 131 (3.3) No 127 (59.3) 3782 (96.6) History of drug use Yes 39 (18.1) 25 (0.6)	No	135 (62.5)	3550 (90.7)
Yes 111 (50.9) 550 (14.0) No 30 (13.8) 1301 (33.1) I don't know 77 (35.3) 2079 (52.9) Commitment to school tasks Very High 68 (32.1) 2058 (53.2) High 57 (26.9) 1068 (27.6) Moderate 54 (25.5) 575 (14.9) Low 11 (5.2) 70 (1.8) Very low 22 (10.4) 100 (2.6) Feeling of acceptance by peer groups 55 (26.3) 828 (21.8) Very High 59 (28.2) 1223 (32.1) Moderate 60 (28.7) 1365 (35.9) Low 17 (8.1) 222 (5.8) Very low 18 (8.6) 167 (4.4) History of alcohol use Yes 87 (40.7) 131 (3.3) No 127 (59.3) 3782 (96.6) History of drug use Yes 39 (18.1) 25 (0.6)	Close friends' history of smoking	, ,	. ,
No 30 (13.8) 1301 (33.1) I don't know 77 (35.3) 2079 (52.9) Commitment to school tasks Very High 68 (32.1) 2058 (53.2) High 57 (26.9) 1068 (27.6) Moderate 54 (25.5) 575 (14.9) Low 11 (5.2) 70 (1.8) Very low 22 (10.4) 100 (2.6) Feeling of acceptance by peer groups Very High 55 (26.3) 828 (21.8) High 59 (28.2) 1223 (32.1) Moderate 60 (28.7) 1365 (35.9) Low 17 (8.1) 222 (5.8) Very low 18 (8.6) 167 (4.4) History of alcohol use Yes 87 (40.7) 131 (3.3) No 127 (59.3) 3782 (96.6) History of drug use 39 (18.1) 25 (0.6)		111 (50.9)	550 (14.0)
Commitment to school tasks Very High 68 (32.1) 2058 (53.2) High 57 (26.9) 1068 (27.6) Moderate 54 (25.5) 575 (14.9) Low 11 (5.2) 70 (1.8) Very low 22 (10.4) 100 (2.6) Feeling of acceptance by peer groups 55 (26.3) 828 (21.8) Wery High 59 (28.2) 1223 (32.1) Moderate 60 (28.7) 1365 (35.9) Low 17 (8.1) 222 (5.8) Very low 18 (8.6) 167 (4.4) History of alcohol use 87 (40.7) 131 (3.3) No 127 (59.3) 3782 (96.6) History of drug use 39 (18.1) 25 (0.6)	No		
Very High 68 (32.1) 2058 (53.2) High 57 (26.9) 1068 (27.6) Moderate 54 (25.5) 575 (14.9) Low 11 (5.2) 70 (1.8) Very low 22 (10.4) 100 (2.6) Feeling of acceptance by peer groups Very High 55 (26.3) 828 (21.8) High 59 (28.2) 1223 (32.1) Moderate 60 (28.7) 1365 (35.9) Low 17 (8.1) 222 (5.8) Very low 18 (8.6) 167 (4.4) History of alcohol use Yes 87 (40.7) 131 (3.3) No 127 (59.3) 3782 (96.6) History of drug use Yes 39 (18.1) 25 (0.6)	I don't know	77 (35.3)	2079 (52.9)
High 57 (26.9) 1068 (27.6) Moderate 54 (25.5) 575 (14.9) Low 11 (5.2) 70 (1.8) Very low 22 (10.4) 100 (2.6) Feeling of acceptance by peer groups Very High 55 (26.3) 828 (21.8) High 59 (28.2) 1223 (32.1) Moderate 60 (28.7) 1365 (35.9) Low 17 (8.1) 222 (5.8) Very low 18 (8.6) 167 (4.4) History of alcohol use Yes 87 (40.7) 131 (3.3) No 127 (59.3) 3782 (96.6) History of drug use Yes 39 (18.1) 25 (0.6)	Commitment to school tasks	, , , , , , , , , , , , , , , , , , ,	. ,
High 57 (26.9) 1068 (27.6) Moderate 54 (25.5) 575 (14.9) Low 11 (5.2) 70 (1.8) Very low 22 (10.4) 100 (2.6) Feeling of acceptance by peer groups Very High 55 (26.3) 828 (21.8) High 59 (28.2) 1223 (32.1) Moderate 60 (28.7) 1365 (35.9) Low 17 (8.1) 222 (5.8) Very low 18 (8.6) 167 (4.4) History of alcohol use Yes 87 (40.7) 131 (3.3) No 127 (59.3) 3782 (96.6) History of drug use Yes 39 (18.1) 25 (0.6)	Very High	68 (32.1)	2058 (53.2)
Moderate 54 (25.5) 575 (14.9) Low 11 (5.2) 70 (1.8) Very low 22 (10.4) 100 (2.6) Feeling of acceptance by peer groups Very High 55 (26.3) 828 (21.8) High 59 (28.2) 1223 (32.1) Moderate 60 (28.7) 1365 (35.9) Low 17 (8.1) 222 (5.8) Very low 18 (8.6) 167 (4.4) History of alcohol use Yes 87 (40.7) 131 (3.3) No 127 (59.3) 3782 (96.6) History of drug use Yes 39 (18.1) 25 (0.6)			1068 (27.6)
Low 11 (5.2) 70 (1.8) Very low 22 (10.4) 100 (2.6) Feeling of acceptance by peer groups Very High 55 (26.3) 828 (21.8) High 59 (28.2) 1223 (32.1) Moderate 60 (28.7) 1365 (35.9) Low 17 (8.1) 222 (5.8) Very low 18 (8.6) 167 (4.4) History of alcohol use Yes 87 (40.7) 131 (3.3) No 127 (59.3) 3782 (96.6) History of drug use Yes 39 (18.1) 25 (0.6)	Moderate	54 (25.5)	575 (14.9)
Very low 22 (10.4) 100 (2.6) Feeling of acceptance by peer groups Very High 55 (26.3) 828 (21.8) High 59 (28.2) 1223 (32.1) Moderate 60 (28.7) 1365 (35.9) Low 17 (8.1) 222 (5.8) Very low 18 (8.6) 167 (4.4) History of alcohol use Yes 87 (40.7) 131 (3.3) No 127 (59.3) 3782 (96.6) History of drug use Yes 39 (18.1) 25 (0.6)	Low		
Feeling of acceptance by peer groups Very High 55 (26.3) 828 (21.8) High 59 (28.2) 1223 (32.1) Moderate 60 (28.7) 1365 (35.9) Low 17 (8.1) 222 (5.8) Very low 18 (8.6) 167 (4.4) History of alcohol use Yes 87 (40.7) 131 (3.3) No 127 (59.3) 3782 (96.6) History of drug use Yes 39 (18.1) 25 (0.6)	Very low		
High 59 (28.2) 1223 (32.1) Moderate 60 (28.7) 1365 (35.9) Low 17 (8.1) 222 (5.8) Very low 18 (8.6) 167 (4.4) History of alcohol use Yes 87 (40.7) 131 (3.3) No 127 (59.3) 3782 (96.6) History of drug use Yes 39 (18.1) 25 (0.6)	Feeling of acceptance by peer groups	, ,	` ,
High 59 (28.2) 1223 (32.1) Moderate 60 (28.7) 1365 (35.9) Low 17 (8.1) 222 (5.8) Very low 18 (8.6) 167 (4.4) History of alcohol use Yes 87 (40.7) 131 (3.3) No 127 (59.3) 3782 (96.6) History of drug use Yes 39 (18.1) 25 (0.6)		55 (26.3)	828 (21.8)
Moderate 60 (28.7) 1365 (35.9) Low 17 (8.1) 222 (5.8) Very low 18 (8.6) 167 (4.4) History of alcohol use Yes 87 (40.7) 131 (3.3) No 127 (59.3) 3782 (96.6) History of drug use Yes 39 (18.1) 25 (0.6)	High		
Very low 18 (8.6) 167 (4.4) History of alcohol use 87 (40.7) 131 (3.3) No 127 (59.3) 3782 (96.6) History of drug use 39 (18.1) 25 (0.6)	Moderate		
Very low 18 (8.6) 167 (4.4) History of alcohol use 87 (40.7) 131 (3.3) No 127 (59.3) 3782 (96.6) History of drug use 39 (18.1) 25 (0.6)	Low		
History of alcohol use Yes 87 (40.7) 131 (3.3) No 127 (59.3) 3782 (96.6) History of drug use Yes 39 (18.1) 25 (0.6)	Very low		
Yes 87 (40.7) 131 (3.3) No 127 (59.3) 3782 (96.6) History of drug use 39 (18.1) 25 (0.6)	, , , , , , , , , , , , , , , , , , ,		
No 127 (59.3) 3782 (96.6) History of drug use Yes 39 (18.1) 25 (0.6)		87 (40.7)	131 (3.3)
History of drug use 39 (18.1) 25 (0.6)	No	127 (59.3)	
Yes 39 (18.1) 25 (0.6)			
	· č	39 (18.1)	25 (0.6)
	No		

Table-2: Modification indices

Models	χ2	df	P-value	χ2/df	RMSEA (95% CI)	TLI	CFI
Model 1	67.492	42	0.0076	1.60	0.036 (0.019, 0.051)	0.92	0.95
Model 2	101.918	42	< 0.001	2.42	0.055 (0.041, 0.068)	0.94	0.96
Model 3	69.534	63	< 0.001	1.10	0.051 (0.041, 0.054)	0.91	0.94

 $[\]chi$ 2, chi-square; df, degrees of freedom; χ 2/df, normed Chi-square; RMSEA, root mean square error of approximation; TLI: Tucker Lewis Index; CFI, comparative fit index.

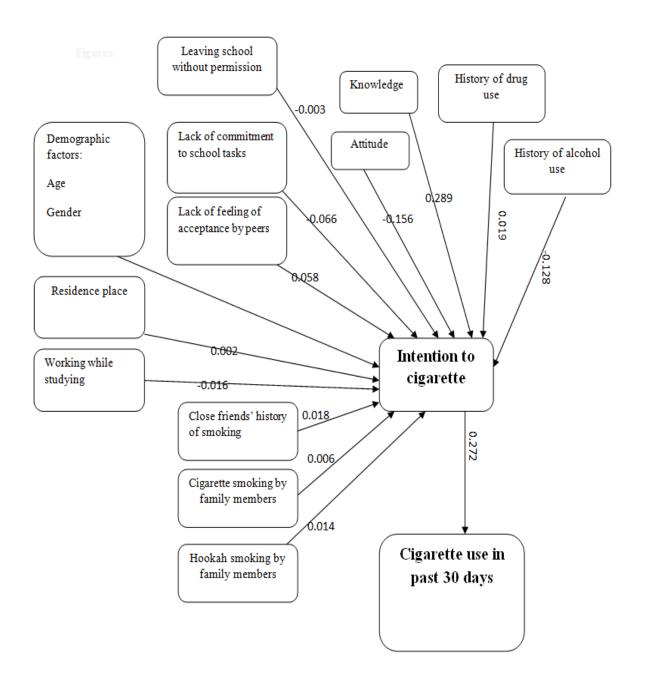


Fig.1: Path Diagram of relations between Demographic factors, normative beliefs and intention/cigarette use model

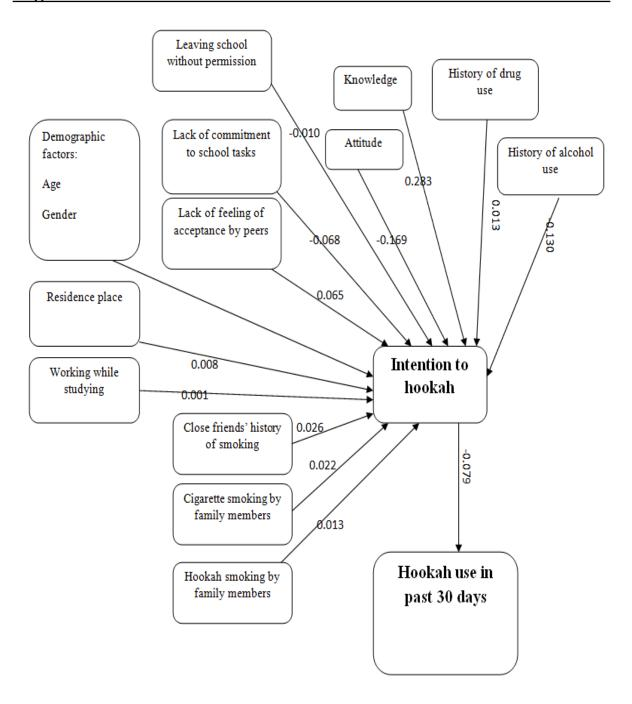


Fig.2: Path Diagram of relations between Demographic factors, normative beliefs and intention/Hookah use model

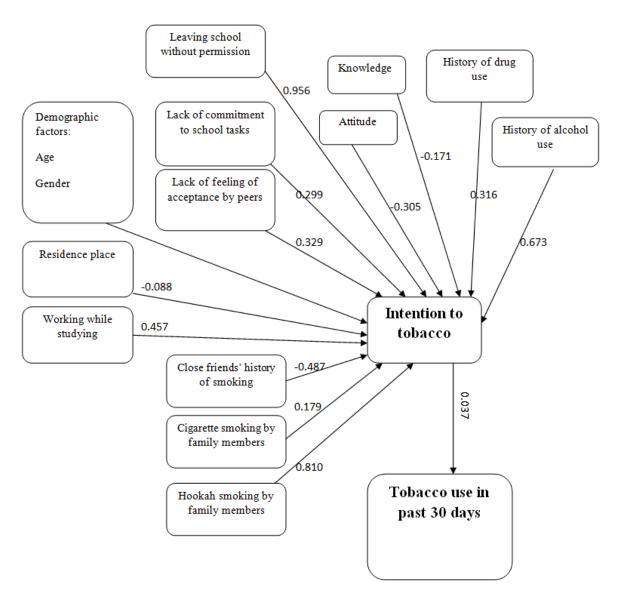


Fig.3: Path Diagram of relations between Demographic factors, normative beliefs and intention/Tobacco use model

4- DISCUSSION

In this study, a conceptual model was considered to investigate the relationship between demographic factors, knowledge, attitude, normative beliefs, and intention to and consumption of tobacco (including cigarette and hookah). Afterwards, the relationship between intention to and consumption of cigarette and hookah was separately investigated. Results showed that the intention to tobacco use acts as a mediator predictor for tobacco use behavior. This prediction is also true for

reported cigarettes As smoking. previously, it is quite clear that the intention can lead to tobacco use (21, 23, 27, 28), but the results are not consistent about hookah. This difference could be attributed to the fact that smoking cigarettes happened out of sight of the parents. In addition, unlike cigarette smoking, hookah use was not easy and needed additional supplies. Therefore, the intention to hookah consumption cannot lead to its immediate use. Results of the whole model (Figure.3) indicated that the intention to tobacco use was associated with several demographic characteristics in the study group, such as age, gender, and studying while working. Even though the onset age of tobacco use has decreased, this use has increased with age among both Iranian and non-Iranian adolescents (5, 9, This might be linked to the 10). independence that is achieved with growing up, and to their greater interaction with the community. Moreover, the role of nicotine as an addictive substance may be effective. In other word, trying smoking at an early age of adolescence may lead to continued use in later years.

Gender differences in many countries have confirmed that smoking rate is higher among boys (5-7, 12, 29), while reviewing gender differences in tobacco use in countries such as New Zealand (10) shows that the prevalence of smoking is higher among girls. In some European countries the difference in the rate of cigarette smoking between girls and boys is declining, and this is due to the decrease of cigarette smoking among boys and the alarming increase of cigarette smoking among girls(30, 31). The dominant prevalence of smoking among boys in Iran may be associated with their freedom and the higher obscenity of this behavior for girls. In the present study, there was a positive relationship between employment during education and tobacco use. This result is consistent with findings of previous studies(32, 33). The effect of employment on tobacco use can be attributed to the fact that employed people afford spending their money and have more purchasing power; thus, they are able to purchase and use tobacco products more easily. In this regard, Rudatsikira et al. (29) reported that purchasing power is one of the effective factors for tobacco use adolescents. Presence in the workplace and work-related stress can be a factor in students' tendency to use tobacco products (14) and it is said that decrease in stress level is a reason why people use tobacco (34). Most employed students have poor grades in school or fail to graduate from high school on time (35). Among American students, there was a negative relationship between working hard and grade point, and a positive relationship was observed between working hard and tobacco use (36). Moreover, the effects of the social space of the working environment should not be ignored. Our study showed that there was a significant relationship between intention to tobacco use and lack of commitment to academic tasks, as well as leaving school without permission. Previous studies also reported that there was a significant relationship between the intention to tobacco use, low scores, and poor performance in school (12, 37-39).

It should be noted that the relationship achievement between academic smoking is tobacco a two-way communication: a decline in the academic performance and lack of relationship with school can cause a tendency to tobacco use; on the other hand, tobacco use can cause poor educational performance in school. Therefore, there is no causal link between them. These findings suggest that schools should pay special attention to these students and hold various programs such as private consultations for them. The residence of the participants was not related to tobacco use. Previous studies showed different patterns in this issue. Results of a review study showed that tobacco use was higher among urban students than rural students (40). Results of another study on the prevalence of numerous drugs used among high school students showed that the use of these substances decreased in urban and rural areas from 1976 to 1992. In 1976, the most drugs were highly prevalent among urban students. In 1992, urban and rural students were similar. while the

consumption of alcohol and cigarette was excessive among rural students (41).

In our study, tobacco use was associated with a history of tobacco use among their close friends, which is due to the fact that adolescents are influenced by their close friends. This result is consistent with findings of several previous studies (10, 12, 29, 42). Moreover, the lack of feeling of acceptance among peers was associated with tobacco use, indicating the important role of peers on adolescents. This result highlights the role of parents in taking care of their children by choosing their close friends. Our results showed that hookah use (but not cigarette smoking) by other family members was related to the intention to tobacco use. Many studies reported that tobacco use was associated with its use by family members (10, 20, 29); but why hookah consumption by family members was related to the intent to tobacco use among adolescences, while cigarette smoking by family members was not related to the intention to tobacco use among them, may be due to the fact that, historically and culturally, hookah use is accepted more than cigarette smoking among Iranians.

Moreover, hookah use in Iran is more prevalent among family members and in parties. Results of a new qualitative study conducted using in-depth Iran. interviews, highlights the role of families in hookah use by women and girls (43). In the present study, the knowledge of participants was associated with the intention to tobacco use, which is consistent with findings of Hoch et al. (44). Other studies have shown that the lack of awareness was associated with high tobacco use, and increasing awareness was related to the high rate of non-adherence to tobacco use (45). In this study, as expected, attitude was effective on the intention and behaviors of tobacco use, consistent with other studies (17, 20, 22, 46). Negative attitude affects rates of quitting smoking (45). Given that attitude is formed by belief about the consequences of behaviors and their evaluations (24), implementation of strategies that increase information about the consequences of tobacco use and highlight the value of outcomes may influence attitude.

In this conceptual model, there was no significant relationship between the history of alcohol and drug use with tobacco use; however, data analysis using the other two models for cigarette and hookah use separately showed that there was a significant relationship between alcohol use and the intention to use both cigarette and hookah. Generally, other studies have confirmed simultaneous use of different drugs (47-50).

4-1. Limitations of the study

Our study was a cross-sectional study. However, since the adolescents' attitudes are not stable, longitudinal studies are perhaps needed for investigating attitude in teens. Moreover, a self-reported questionnaire was used to collect data, which is a drawback on its own. We tried to justify participants, and assured them that their information would remain confidential. As such there may be other variables that have not been considered in our model.

5. CONCLUSION

In adolescents, intention to tobacco use acts as a mediator predictor for tobacco use behavior. This prediction is also true for cigarettes smoking. On the other hand, according to the results. some demographic factors and subjective norms associated with behavioral intention. It seems to prevent of tobacco the policy makers have to considering and planning to overcome those factors. Also, the intention to tobacco use may lead to its use. Monitoring children's relationships and involvement in choosing their close friends are required by parents. Authorities should monitor teens' workplace environment, design educational programs and include them in the curriculum of schools. Screening the students who are not strongly linked with school or sometimes leave school without permission, and holding special programs and consultations to help them could be effective as well. As the final important point, there is no significant correlation between the intention to and consumption of hookah; it can be investigated more in the future studies.

6- CONFLICT OF INTEREST: None.

7- ACKNOWLEDGMENTS

The authors would like to thank the Vice Research Chancellor for at **Tabriz** University of Medical Sciences financial supports. We would also like to thank all the participants for their valuable collaboration with the research team. This study was part of a PhD dissertation (ID number: 5/77/1167) submitted to the **Tabriz** Health Services Management Research Center.

8- REFERENCES

- 1. MainePfaT-F IH. Info for parent: Health Effects of Tobacco. 2015. Available at: http://www.tobaccofreemaine.org/channels/parents/learn_more_about_health_effects.php.
- 2. Health UDo, Services H. The health consequences of smoking—50 years of progress: a report of the Surgeon General. Atlanta, GA: US Department of Health and Human Services, Centers for Disease Control and Prevention, National Center for Chronic Disease Prevention and Health Promotion, Office on Smoking and Health. 2014;17.
- 3. Pascale S, Zeina AB, Mirna W. Saliva cotinine and exhaled carbon monoxide in real life waterpipe smokers: A post hoc analysis. Tobacco Use Insights 2009;2:1-10.
- 4. Sepetdjian E, Halim RA, Salman R, Jaroudi E, Shihadeh A, Saliba NA. Phenolic compounds in particles of mainstream waterpipe smoke. nicotine & tobacco research 2013;15(6):1107-12.

- 5. MohammadPoorasl A, Abbasi Ghahramanloo A, Allahverdipour H, Modaresi Esfeh J. Prevalence of Hookah Smoking in Relation to Religiosity and Familial Support in College Students of Tabriz, northwest of Iran. Journal of research in health sciences 2014:14(4):268-71.
- 6. Reda AA, Moges A, Yazew B, Biadgilign S. Determinants of cigarette smoking among school adolescents in eastern Ethiopia: a cross-sectional study. Harm Reduct J 2012;9:39.
- 7. Mohanan P, Swain S, Sanah N, Sharma V, Ghosh D. A Study on the Prevalence of Alcohol Consumption, Tobacco Use and Sexual Behaviour among Adolescents in Urban Areas of the Udupi District, Karnataka, India. Sultan Qaboos University medical journal 2014;14(1):e104.

8.

- ShahidBeheshtiUniversityofMedicalSc iences. Tobacco Prevention and Control Research Center. 2015. Available at: www.sbmu.ac.ir
- 9. Hedayati-Moghaddam MR, Fathimoghadam F, Eftekharzadeh-Mashhadi I, Pourafzali SJ. Epidemiology of Tobacco and Substance Abuse Among University Students in Mashhad, Northeast of Iran, in 2008. Razavi International Journal of Medicine 2015; 3(3): e27085.
- 10. Teevale T, Denny S, Nosa V, Sheridan J. Predictors of cigarette use amongst Pacific youth in New Zealand. Harm reduction journal 2013;10(1):25.
- 11. Hock LK, Ghazali SM, Cheong KC, Kuay LK, Li LH, Huey TC, et al. Prevalence and Factors Associated with Smoking Intentions among Non-smoking and Smoking Adolescents in Kota Tinggi, Johor, Malaysia. Asian Pacific journal of cancer prevention: APJCP 2013;15(10):4359-66.
- 12. Saatci E, Inan S, Bozdemir N, Akpinar E, Ergun G. Predictors of smoking behavior of first year university students: questionnaire survey. Croat Med J 2004;45(1):76-9.
- 13. Chockalingam K, Vedhachalam C, Rangasamy S, Sekar G, Adinarayanan S, Swaminathan S, et al. Prevalence of tobacco use in urban, semi urban and rural areas in and

- around Chennai city, India. PLoS One 2013; 8(10):e76005.
- 14. Tavolacci MP, Ladner J, Grigioni S, Richard L, Villet H, Dechelotte P. Prevalence and association of perceived stress, substance use and behavioral addictions: a cross-sectional study among university students in France, 2009–2011. BMC public health 2013;13(1):724.
- 15. Nazemi S. Prevalence of Smoking Among Universities Students of Semnan Province in 2011. J Basic Appl Sci Res 2012;2(9):9161-5.
- 16. McGee CE, Trigwell J, Fairclough SJ, Murphy RC, Porcellato L, Ussher M, et al. Influence of family and friend smoking on intentions to smoke and smoking-related attitudes and refusal self-efficacy among 9; 10 year old children from deprived neighbourhoods: a cross-sectional study. BMC public health 2015;15(1):225.
- 17. Moore GF, Littlecott HJ, Moore L, Ahmed N, Holliday J. E-cigarette use and intentions to smoke among 10-11-year-old never-smokers in Wales. Tobacco control. 2014:tobaccocontrol-2014-052011.
- 18. Rezaei F, Nedjat S, Golestan B, Majdzadeh R. Reasons for smoking among male teenagers in tehran, iran: two casecontrol studies using snowball sampling. International journal of preventive medicine 2011;2(4):216.
- 19. Lim K, Sumarni M, Amal N, Hanjeet K, Wan Rozita W, Norhamimah A. Tobacco use, knowledge and attitude among Malaysians age 18 and above. Trop Biomed 2009;26(1):92-9.
- 20. Mohammadpoorasl A, Nedjat S, Yazdani K, Fakhari A, Foroushani AR, Fotouhi A. Intention to start smoking and its related factors in never smoked adolescents in Tabriz, 2010. International journal of preventive medicine 2012;3(12):880.
- 21. Stewart MW, Moreno MA. Changes in Attitudes, Intentions, and Behaviors toward Tobacco and Marijuana during Us students' First Year of college. Tobacco use insights 2013;6:7.
- 22. Cremers H-P, Mercken L, de Vries H, Oenema A. A longitudinal study on determinants of the intention to start smoking

- among Non-smoking boys and girls of high and low socioeconomic status. BMC public health 2015;15(1):1.
- 23. Eckhardt L, Woodruff SI, Elder JP. A longitudinal analysis of adolescent smoking and its correlates. Journal of School Health 1994;64(2):67-72.
- 24. Glanz K, Rimer BK, Viswanath K. Health behavior and health education: theory, research, and practice: John Wiley & Sons; 2008.
- 25. Topa G, Moriano JA. Theory of planned behavior and smoking: Meta-analysis and SEM model. Substance Abuse and Rehabilitation 2010;1:23-33.

26.

- GlobalYouthTobaccoSurveyCollabora tiveGroup. Global Youth Tobacco Survey (GYTS): Core Questionnaire with Optional Questions, Version 1.0. July 2012. World Health Organization2012. Available at: www.who.int/tobacco/survillance/gyts/en/.
- 27. Rahman MM. Smoking Behavior among the Secondary School Students in Bangladesh: Results from Structural Equation Modeling. Available at: https://www.researchgate.net/profile/Mizanur-Rahman2.
- 28. Tickle JJ, Hull JG, Sargent JD, Dalton MA, Heatherton TF. A structural equation model of social influences and exposure to media smoking on adolescent smoking. Basic and Applied Social Psychology 2006;28(2):117-29.
- 29. Rudatsikira E, Dondog J, Siziya S, Muula A. Prevalence and determinants of adolescent cigarette smoking in Mongolia. Singapore Med J 2008;49(1):57-62.
- 30. European Institute of Women's Health. Women and Smoking in the EU. Policy brief: Women and Smoking in the EU. May 31 2013. Available at: eurohealth.ie/policy-briefs/.
- 31. Office of national drug control policy executive of fice of the president. Girls And Drug. A New Analysis: Recent Trends, Risk Factors and consequences. February 9, 2006. Available at: eric.ed.gov?ED495770.
- 32. Ramchand R, Ialongo NS, Chilcoat HD. The effect of working for pay on

- adolescent tobacco use. American Journal of Public Health 2007;97(11):2056-62.
- 33. Wu L-T, Schlenger W, Galvin D. The relationship between employment and substance use among students aged 12 to 17. Journal of Adolescent Health 2003;32(1):5-15.
- 34. Eticha T, Kidane F. The Prevalence of and Factors Associated with Current Smoking among College of Health Sciences Students, Mekelle University in Northern Ethiopia. 2014. Available at: http://dx.doi.org/10.1371/journal.pone.011103
- 35. Vickers M, Lamb S, Hinkley J. Student Workers in High School and Beyond: The Effects of Part-Time Employment on Participation in Education, Training and Work: ERIC; 2003.
- 36. Bachman JG, Staff J, O'Malley PM, Freedman-Doan P. Adolescent work intensity, school performance, and substance use: links vary by race/ethnicity and socioeconomic status. Developmental psychology 2013;49(11):2125.
- 37. Kawafha MM. Factors Affecting Smoking And Predictors Of Academic Achievement Among Primary School Children In Jordan. American Journal of Health Sciences (AJHS) 2014;5(1):37-44.
- 38. Ramji R, Arnetz J, Nilsson M, Jamil H, Norström F, Maziak W, et al. Determinants of waterpipe use amongst adolescents in Northern Sweden: a survey of use pattern, risk perception, and environmental factors. BMC research notes 2015;8(1):441.
- 39. Henry KL, Muthén B. Multilevel latent class analysis: An application of adolescent smoking typologies with individual and contextual predictors. Structural Equation Modeling 2010;17(2):193-215.
- 40. Agarwal M, Nischal A, Agarwal A, Verma J, Dhanasekaran S. Substance Abuse in Children and Adolescents in India. Journal of Indian Association for Child & Adolescent Mental Health.2013;9(3): 62-79.
- 41. Cronk CE, Sarvela PD. Alcohol, tobacco, and other drug use among rural/small town and urban youth: a secondary analysis of the monitoring the future data set. American Journal of Public Health 1997;87(5):760-4.

- 42. Jafarabadi MA, Allahverdipour H, Bashirian S, Jannati A. Modeling the underlying predicting factors of tobacco smoking among adolescents. Iranian journal of public health 2012;41(5):46.
- 43. Baheiraei A, Sighaldeh SS, Ebadi A, Kelishadi R, Majdzadeh R. The Role of Family on Hookah Smoking Initiation in Women: A Qualitative Study. Global Journal of Health Science 2015;7(5):1.
- 44. Cosci F, Zagà V, Bertoli G, Campiotti A. Significant others, knowledge, and belief on smoking as factors associated with tobacco use in Italian adolescents. ISRN Addiction 2012;2013. ISRN Addiction Volume 2013 (2013), Article ID 968505, 7 pages. Available at: http://dx.doi.org/10.1155/2013/968505.
- 45. Wu L, He Y, Jiang B, Zuo F, Liu Q, Zhang L, et al. [Impact of intervention on tobacco related knowledge, attitudes and practice of smokers]. Zhonghua liu xing bing xue za zhi= Zhonghua liuxingbingxue zazhi 2015;36(2):119-23.
- 46. Joffer J, Burell G, Bergström E, Stenlund H, Sjörs L, Jerdén L. Predictors of smoking among Swedish adolescents. BMC public health 2014;14(1):1296.
- 47. Martin CS. Timing of alcohol and other drug use. Alcohol Health & Research World 2008; 31(2):96.
- 48. Drobes DJ. Concurrent alcohol and tobacco dependence: mechanisms and treatment. Alcohol Research and Health 2002;26(2):136-42.
- 49. Witkiewitz K, Desai SA, Steckler G, Jackson KM, Bowen S, Leigh BC, et al. Concurrent drinking and smoking among college students: An event-level analysis. Psychology of addictive behaviors 2012;26(3):649.
- 50. Hindocha C, Shaban ND, Freeman TP, Das RK, Gale G, Schafer G, et al. Associations between cigarette smoking and cannabis dependence: A longitudinal study of young cannabis users in the United Kingdom. Drug and alcohol dependence 2015;148:165-71.